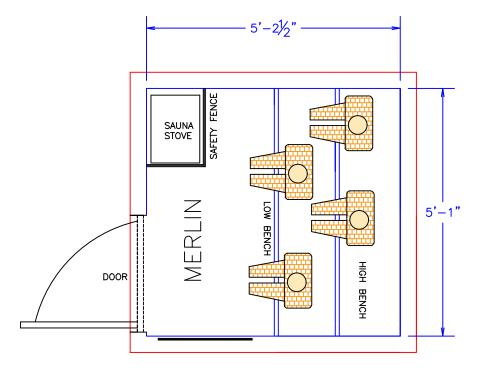

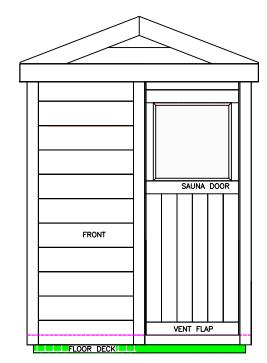
THE "MERLIN" SAUNA 4-5 PERSON

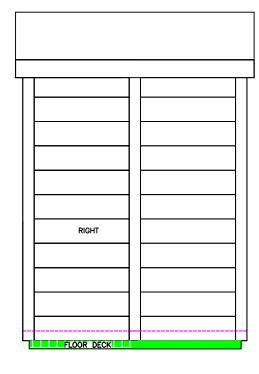
DIMENSIONS ARE THE INSIDE DIMENSIONS

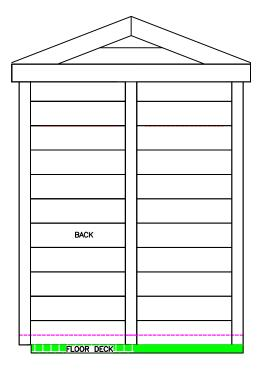


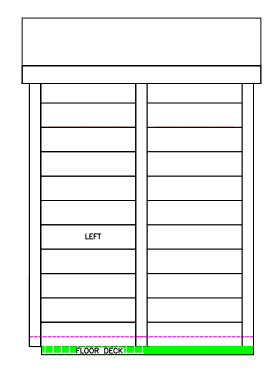


INCLUSIONS; THE MERLIN MODEL MASSIVE WHITE PINE LOG SIDING ON THE EXTERIOR CEDAR CEILING AND WALLS IN THE INTERIOR FULLY INSULATED CEILING, WALL AND FLOOR INDOOR OUT DOOR CARPETING CHOOSE WOOD BURNING OR ELECTRIC SAUNA STOVE BENCH PARTS FOR PERSONAL SEATING LAYOUT SAFETY SAUNA PROTECTION FENCE WINDOWS IN ALL DOORS OPTIONAL WINDOWS IN SAUNA AND DRESSING ROOM **3 BATTERY OPERATED LANTERNS** SAUNA DOOR VENTS TOP AND BOTTOM LOCKABLE HARDWARE WOOD TONE SHINGLES FOR ROOF ROOF FLASHING AND UNDERLAYMENT 2X6 TREATED LUMBER FLOOR DECK COMES UNSTAINED FOR PERSONAL CHOICES COMPLETE INSTRUCTION INCLUDED ALL PANELS ARE PRE-BUILT FOR EZ INSTALLATION ROOF AND DECK FLOOR MATERIALS ARE PRE-CUT ALL FASTENERS INCLUDED NO SPECIAL TOOLS REQUIRED WILL REQUIRE 6 BRICK PIERS (NOT INCLUDED) FOR OUTSIDE INSTALLATION









THESE DRAWINGS ARE AUTHORED TO GIVE THE CLIENT APPROXIMATE DIMENSIONS. CABINTEK LLC/WOODY OR ITS AFFILIATED COMPANIES ARE NOT RESPONSIBLE FOR DIMENSION OR MATERIAL PLAN DEVIATIONS THAT MAY OCCUR IN THE BUILDING OR SUPPLY PROCESS. THESE DRAWINGS ARE INTENDED FOR CONSTRUCTION OF THE WOODY LOG KIT. THE CLIENT IS RESPONSIBLE FOR OBTAINING REQUIRED PERMITS, OR ENGINEERING REQUIRED. WE DO NOT WARRANT FOR ENGINEERING ANALYSIS WHICH MAY BE REQUIRED

CABINTEK LLC AND AFFILIATED COMPANIES CLAIMS OWNERSHIP OF THESE DOCUMENTS, ALL RIGHTS RESERVED. THIS DOCUMENT, AND THE IDEAS AND DESIGN INCORPORATED HEREIN, AS AN INSTRUMENT OF PROFESSIONAL SERVICE, IS THE SOLE PROPERTY OF CABINTEK LLC, AND IS NOT TO BE USED IN WHOLE OR IN PART FOR ANY OTHER PROJECT OR PURPOSE WITHOUT THE EXPRESSED WRITTEN AUTHORIZATION OF CABINTEK LLC. This document is copyrighted

CON								
THE	"М	ERLI	N"	SAUI	NA	4-5	PE	ERS
DRAV	VN	BY:	SL	JGGE	STED	DES	SIGN	1 B.
CLIE	NT:							

w.thewoodylogcabin.com : 920-390-4999 (\mathbb{C}) SON SHEET NO. BY CABINTEK LLC. 3-1-25